



Earnings Presentation for Q3,2021

Date : Nov 12, 2021

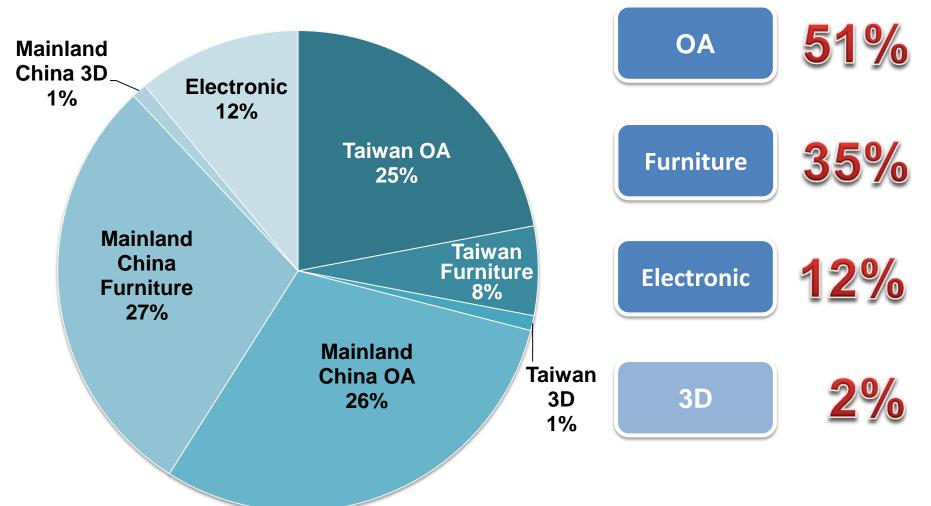


Disclaimer

- This presentation and its accompanied information include operating forecast, financial condition and business projection, etc. which are predictive information gathered from company's internal and external sources.
- The operating result, financial condition and operating forecast actually created by the company in future may differ from these expressed or implied predictive information. The reasons may include, but not limit to market risk, market demand and the ability which the company can deliver high quality products, etc.
- The forecast mentioned in this presentation reflects the current belief of the company as of the date of this presentation issued. The company undertakes no obligation to remind or update the information for the change or adjustment in the future.



2020 13 billions

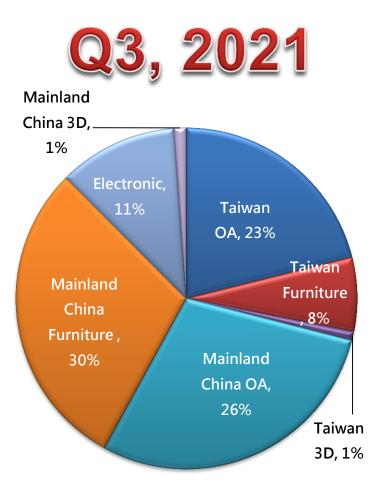


震旦集團 AURORA GROUP Profit for Q3, 2021

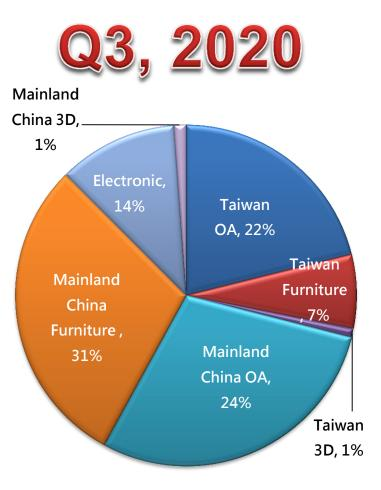
- ✓ Consolidated revenue from steady business running
 - Consolidated revenue of Q3, 2021 reached NT\$ 3.4billion.
- ✓ Net income and EPS remain stable despite of uncertainty of macro economy
 - The net income of Q2 was NT\$ 400 million, and EPS was NT\$ 1.78.



The proportion of revenue



OA	49%
Furniture	38%
Electronic	11%
Other	2%



OA	46%
Furniture	38%
Electronic	14%
Other	2%

震旦集團 Profit for Q1~Q3, 2021

- Consolidated revenue from steady business running
 - Consolidated revenue of Q1~Q3, 2021 reached NT\$ 10billion.
- ✓ Net income and EPS remain stable despite of uncertainty of macro economy
 - The net income of Q1~Q3 was NT\$ 994million, and EPS was NT\$ 4.42.



震旦集團

AURORA GROUP

